D.A.V. Public School, Kailash Hills Holiday Homework Session: 2022 - 23 Pre School



Dear Parent,

Summer Vacation is the time for fun, frolic & family time. While fun is intrinsic to children's age, constructive activities and fruitful occupation of their time is of vital importance. So, we have worked out an assignment, which we hope the children will enjoy doing during the holidays. Kindly guide them so that they understand how it should be done.

Guidelines for Parents:

- Holiday homework should be done under parental guidance and not by the parents. Students' own creativity and work will be appreciated.
- The child should have a fixed time daily for doing assignments.
- Before colouring, guide him / her to colour in the same direction.
- Reading book is fun". Inculcate the habit of reading in your child.
- ♦ Nurture your child's interest be it art, music, dance or anything else using online means.
- Please train your child to become independent in his daily chores.
- To develop speaking skills in your child, help him/her learn a story from his/her favourite story book. The child should be able to narrate the story in the class when he/she comes back to school.
- Encourage your child to converse in English.
- Monitor your ward's T.V viewing, restrict screen time and select the programmes to be seen depending on the age and development of the child.
- ♦ Write your ward full name and date on the worksheets attached.
- ◆ Use A4 size sheets or a Drawing book for holiday homework assignments.

Life Skills:

Make your child more independent by teaching him or her various activities like-

- Buttoning and unbuttoning the shirt.
- Folding mats and clothes.
- Learning to wear shoes and socks.
- Learning how to zip their school bag and their uniform.
- ♦ After eating, keeping his/her plate in the kitchen.
- Turning pages of a book.
- Memorizing the home address and phone number of your parents.
- Packing his/her school bags.
- ✤ Laying the table for dinner.
- Proper toilet training
- Arranging shoes in the shoe rack
- Arranging her/his toy, books and clothes in proper shelves.
- ✤ Watering the plants daily and see, them growing each fine day

Personal Hygiene:

Talk to your child about:


- ✤ The importance of keeping our surroundings clean.
- Good habit of sharing and making friends, siblings and others.
- Encourage your child to develop the habit of taking care of his/her belongings.

As we all know, that Coronavirus is all over now days, with this, children are also at a risk of contracting the virus. It's important to focus on how to protect them as well. So, help your child, follow the below activities along with how to take care of their personal hygiene:

- Encourage your children to wash their hands thoroughly with soap and water for at least twenty seconds. Make them use hand rubs frequently.
- Teach children not to touch their face including areas around the mouth, eyes or nose unless they have properly washed their hands. Insist on them using wet wipes for wiping their face and dispose of the used wet wipes immediately.
- ◆ Make children wear a face mask whenever they step out of home.
- Keep them well-hydrated with lots of liquids like coconut water and lemon water. It can help in flushing off the toxins and improves their immunity.
- Avoid licking her/his finger (when turning pages in a book, etc.)
- ♦ Avoid sharing towel, handkerchief and brush with other people.
- Trimming his/her nails regularly.
- ✤ Washing hands before and after meals and also after using toilet.
- Brush your teeth twice a day.
- ✤ Take a bath every day.

Language Development:

- Fun with reading and Story Narration: Books are the chief medium of imparting knowledge and education to the kids. Books are the window to their perfect understanding of different topics. Narrate simple stories to your child; ask to recall some characters and incidents of the story by asking simple questions related to the story. To make your story more interesting you can make your own puppets with old bottles, cartons, ribbons, buttons, socks, etc. <u>Make your</u> <u>child be one of the characters of any one story. Make him learn 2-3 lines about the story.</u>
- Use the four magical words; PLEASE, SORRY, THANK YOU, EXCUSE ME which we have learned as the part of basics of good manners. Make these four words a habit and see the difference.
- ✤ Rhyme Time: Learn rhymes from Rhythmic Rhymes book. Pages 1, 5, 6, 36, 37, 40
- ✤ My Alphabet Cards: Make flash cards of alphabets Aa Zz on half of colourful A4 size sheet. Write alphabets (capital and small together i.e., Aa,Bb,Cc... and so on) on one side and paste any picture of the respective alphabet (Refer Fun with English Textbook) at the back side of the card. For Reference:



(Pl note — One alphabet on one flash card)


Make the kids learn the phonic sounds of the alphabets thoroughly from a to z from the link given below -

https://www.youtube.com/watch?v=BELlZKpi1Zs&t=64s

Logical Development:

- Number Box: Take a shoe box and decorate it with paper tearing and pasting. Collect articles like 1 pencil, 2 pebbles, 3 bottle caps, 4 ice cream sticks, etc. (1-10) in the shoe box.
- Pattern Design: Help your child to create any pattern with primary shapes i.e., circle, triangle, square, rectangle (on an A4 size coloured sheet). Paste it on the cardboard and laminate it.

For reference:



Fine Motor Development:

To develop the fine motor skills, indulge your child in activities like-

- ✤ Watering plants using spray bottle
- Squeeze bath sponges
- Putting straws in roller paper with a hole
- ✤ Arranging the buttons
- Scribbling
- Mashing potatoes
- Rolling chapattis
- Clay moulding
- ✤ Transferring with tweezers



Indoor Activities:

- ✤ Fireless cooking: Learn to make refreshing summer drinks like-lemonade, lassi, milk shake, fruit smoothies or salads.
- Prepare one "ALL ABOUT ME" picture scrap book which should include the following points:
 - My Name and Photo
 - My Family Tree
 - o My Favourite Fruit and Vegetable
 - o My Favourite Colour
 - My Favourite Toy
 - My Favourite Place or Holiday Destination
 - My Fighting With Corona
- Prepare puppets using socks : Children have fun playing around with a puppet and if it is one they create themselves, then his/her joy knows no bounds. Creating puppets by themselves will open up their mind to the world of imagination. You can use material, which is easily available at home and introduce your little ones to the joy of creating with their own hands.

https://www.youtube.com/watch?v=zFDf_GCOuOs&feature=youtu.be



Make a bird feeder: As summers are around the corner, most of us are staying home. Birds may be struggling to find food and water outside. Children will make it a practice to put water in bowl for birds outside daily. Children may take up an exercise to make a bird feeder out of waste material.

Materials used:

- Empty container
- o Twine/thread
- \circ Bird feed

Directions:

- Take an empty container and make holes in each corner of the container.
- Thread the twine through the holes and bring the twine together and tie it in
- o a looped knot. Fill them with bird feed.
- Place it or hang it at some open space where birds can come and feed



(For reference)

- Kinaesthetic Development: "Exercise not only changes your body, it changes your mind, your attitude and your mood". We know that due to corona time, it is not advisable to go out in the park for regular exercises. Therefore, we have got some fitness activities that your child can do at home only. Ask them to choose 5 letters every day. There is an activity designed for each letter. Your kid will get a workout without realizing it.
 - $\circ~$ A Jump up and down 10 times.
 - B Spin around a circle 5 times.
 - \circ C Hop on one foot 5 times.
 - D Run to the nearest door and come back.
 - E Hop like a frog 8 times.

- F Balance on your left foot.
- G Balance on your right foot.
- $\circ~$ H March like a toy soldier.

WIND CHIME -

Wind chime / Dream catcher Create your own wind chime or dream catcher using paper plate, cardboard, bangles, old bottles, etc. Add your creativity and come up with new ideas to make the project more attractive.







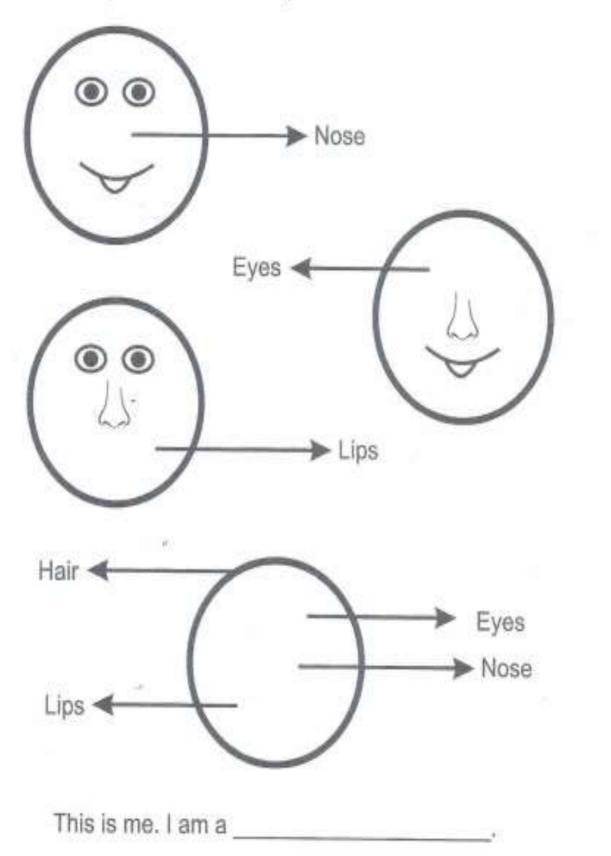
Also make the complete the following work in the workbooks---<u>Fun with Maths :</u> Pgs 1 to 13, 17, 21 to 24 <u>Integrated Activity Book :</u> Pgs 1 to 16 <u>Fun with English Book :</u> Pgs 1 to 10

Worksheets:


Instructions: Below are few worksheets for children to practice at home. You can either take a print out or draw the same on A4 size sheet.

A special person called me:

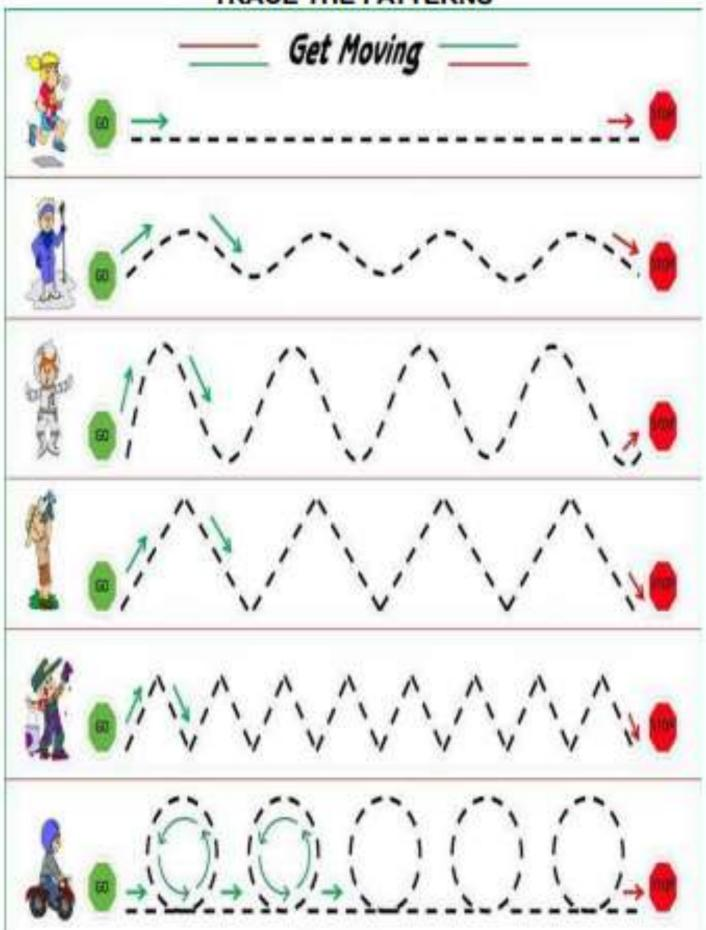
Draw the missing facial parts in the given pictures to complete the faces.

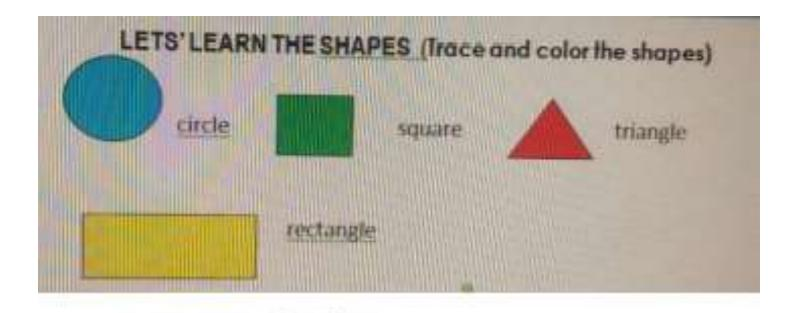



COLOUR THE BIG MUSHROOM, PASTE BIG BINDIS ON IT AND CROSS THE SMALL ONE



TRACE THE PATTERNS







*** TRACE THE PATTERNS**

